

European Journal of Physical Education and Sport Science

ISSN: 2501 - 1235

ISSN-L: 2501 - 1235

Available on-line at: www.oapub.org/edu

doi: 10.5281/zenodo.1284531

Volume 4 | Issue 7 | 2018

EFFECT OF PHYSICAL EDUCATION AND PHYSICAL ACTIVITY ON ANTHROPOMETRIC MEASUREMENTS AND FLEXIBILITY AMONG COLLEGE GOING GIRLS

Manjula Suri¹i, Rekha Sharma², Namita Saini³

¹Department of Physiology and Promotive Health, University of Delhi, Institute of Home Economics, New Delhi, India ^{2,3}Department of Physical Education, University of Delhi, Institute of Home Economics, New Delhi, India

Abstract:

Concern for the health-related physical fitness of college going students has recently increased because of the current obesity epidemic. Therefore, the study designed to assess pre and post exposure height, weight, BMI (anthropometric) and flexibility (motor performance) characteristics among college going girls. An intervention package comprising sessions on physical education and physical activity was designed for the study participants. Participants were undergraduate college going girls (N=96) attending physical education class of one hour for one semester lasting for three months. Height, weight and BMI were noted. Flexibility test was used to test the flexibility of the lower back and hamstring muscles. Pre- and post-intervention changes in parameters were assessed using the paired 't' test. The hypothesis was tested at 0.05 level of significance. The findings exhibited significant differences between the pretest and post test scores with regard to the variables namely height, weight, BMI and flexibility. We conclude that the experimental group showed significant effect of physical education and physical activity on height, weight, BMI and physical flexibility. The study suggests a strong need for more active physical education programs that are appropriate for developing the fitness and improving the health status of college going students, especially females.

Keywords: physical education, physical activity, anthropometric measurements, flexibility, college going girls

¹ Correspondence: email mnjlsuri@gmail.com

1. Introduction

The benefits of physical fitness are universal for all children and can potentially improve students' academic performance, including academic achievement and grades, time on task, concentration, and attentiveness. (Centers for Disease Control and Prevention [CDC], 2013). Physical education modules are structured to improve the motor skills and participation in health-enhancing physical activity. However, physical education and related physical activities are usually offered during short sessions among college going students. Participation in physical activities and sports in university life is very important, as are the maintenance and promotion of physical fitness. The evidence for the health benefits of physical activity is irrefutable (HHS, 1996, 2008). Physical fitness reflects a person's ability to perform specific exercises/ functions and is related to concurrent/ future health outcomes. Earlier, physical fitness of youth focused on the ability to carry out certain physical tasks/ activities but recently focus has shifted to evaluating health-related fitness (IOM, 2012a) and health status. Cardio-respiratory endurance, muscular strength and endurance, flexibility and body composition are components of health-related fitness (IOM, 2012a). These components of health-related fitness can be linked to the risk of cardio-metabolic disease, musculoskeletal disability, chronic hypokinetic-related diseases etc. Parameters like BMI provide an appropriateness of weight relative to height. BMI is usually calculated from height and weight data using the following equation: BMI = body weight (kg)/height2 (m). Whereas flexibility has been defined as "the intrinsic property of body tissues, including muscle and connective tissues, that determines the range of motion achievable without injury at a joint or group of joints" (IOM, 2012b). BMI, Height, weight and flexibility are important health related fitness parameters. There is extensive literature examining the relationship between physical activity, cardiorespiratory fitness and cognitive/academic outcomes among adolescent, adult and senior citizen populations (Langford et al, 2014) though it may not extrapolate to a college population. In the recent decade, a decline in physical activity among college students has been observed (American College Health Association, 2006, 2008; Sacheck et al, 2010) and there is limited research examining how combined effect of physical education and physical activity during the college going years may impact health and fitness. Therefore, this study was designed to observe the effect of physical education and physical activity on anthropometric measurements and flexibility among college going girls.

2. Methodology

2.1 Objectives

Aim of the current study was to assess pre and post exposure height, weight, BMI (anthropometric) and flexibility (motor performance) characteristics.

2.2 Intervention

An intervention package comprising sessions on physical education and physical activity was designed for the study participants. Participants were undergraduate college going girls (N=96) attending physical education class of one hour for one semester lasting for three months.

2.3 Measurements

A portable electronic weighing scale with a capacity of 120kg and sensitivity of 0.1kg was used for weight measurement. Height was measured with the help of a non-stretchable, flexible measuring tape. Standard techniques were used for all measurements. BMI was calculated as weight (in kg) divided by height² (in meters²). The most commonly used tests are versions of the "Sit and Reach Test" Tran MD, et. al. (2001), Van Puymbroeck M., et al. (2007), Telles S., et al. (2009) Cowen V. S. (2010) and the "Back Scratch Test" Van Puymbroeck M., et.al. (2007). Sit and Reach flexibility test was used to test the flexibility of the lower back and hamstring muscles. Participants sat on the floor with both feet straight out against a box for them to press their feet against. Their feet were bare, both knees were pressed down to the floor, and their palms were facing downward. They reached as far as they could towards their toes, or if they were really flexible, over the box. With a ruler/scale, length the participants could reach (measuring from their toes to their fingertips) was recorded.

2.4 Statistical Analysis

The data obtained from the participants were subjected to analysis using suitable statistical formulae and tests. Mean and standard deviations were calculated for all parameters. Pre-intervention and post-intervention changes in parameters were assessed using the paired 't' test. The software SPSS (Statistical Package for Social Sciences) version 18.0 was used for the analysis of data.

3. Result

The main concerns for this population of college going girls were in the areas of anthropometric measurements and physical flexibility.

Table 1: Effect of Physical Education and Physical Activity on Height (mts)

Sl.no.	Group	N	Mean	Standard Deviation	"t"	Mean Difference	Standard Error	Probability
1	pre test	96	1.549448	0.059849	-3.478	-0.00375	0.001078	0.001*
2	post test	96	1.553198	0.061569	-3.4/6	-0.00373	0.001076	0.001

Note:

N= Number of Sample

"t"= t test

*= Significant at 0.05 level

N.S= Not Significant at 0.05 level

The analysis in regard to effect of physical education and physical activity on height in the Table 1 and Figure 1 reveals that there were significant difference at 0.05 level between the pre test and post test group (t=-3.478).

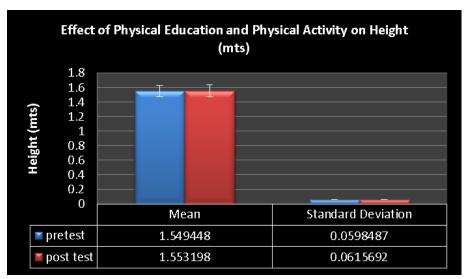


Figure 1: Effect of Physical Education and Physical Activity on Height (mts)

Table 2: Effect of Physical Education and Physical Activity on weight (Kgs)

				Standard		Mean	Standard	
Sl.no.	Group	N	Mean	Deviation	"t"	Difference	Error	Probability
1	pretest	96	54.72708	11.92521	2.947	0.584375	0.198267	0.004*
2	post test	96	54.14271	11.46603	2.947	0.384373	0.198267	0.004*

Note:

N= Number of Sample

N.S= Not Significant at 0.05 level

The study suggests that Physical education and physical activity has significant effect on weight The Table 2 and Figure 2 reveals that there were significant difference at 0.05 level between the pre test and post test group (t= 2.947).

[&]quot;t"= t test

^{*=} Significant at 0.05 level

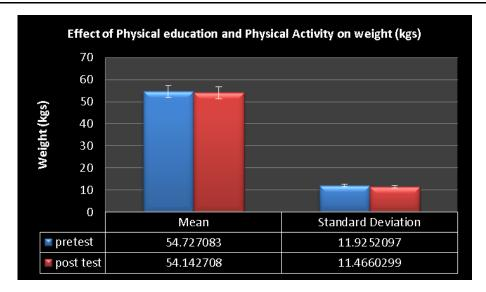


Figure 2: Effect of Physical Education and Physical Activity on weight (Kgs)

Table 3: Effect of Physical Education and Physical Activity on BMI

				Standard		Mean	Standard	
Sl.no.	Group	N	Mean	Deviation	"t"	Difference	Error	Probability
1	pre test	96	22.77307	4.690122	4 F10	0.241420	0.075((2)	0.000*
2	post test	96	22.43164	4.537734	4.512	0.341429	0.075663	0.000*

Note:

N= Number of Sample

N.S= Not Significant at 0.05 level

Effect of physical education and physical activity on BMI shows that post test group had lower BMI than did pre test group. The Table 3 and Figure 3 reveals that there were significant difference at 0.05 level between the pre test and post test group (t= 4.512).

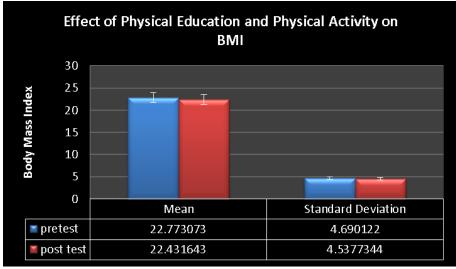


Figure 3: Effect of Physical Education and Physical Activity on BMI

[&]quot;t"= t test

^{*=} Significant at 0.05 level

Table 4. Effect of Fitysical Education and Fitysical Activity of Fiexibility	Table 4: Effect of Ph	vsical Education	and Physical	Activity on Flexibility
---	-----------------------	------------------	--------------	-------------------------

Sl.no.	Group	N	Mean	Standard Deviation	"t"	Mean Difference	Standard Error	Probability
1	pre test	96	9.283333	2.851063	-6.54	-0.94063	0.143817	0.000*
2	post test	96	10.224	2.572	-0.34	-0.94003	0.143617	0.000

Note:

N= Number of Sample

N.S= Not Significant at 0.05 level

With regard to the effect of physical education and physical activity, data were compared between the pre test and post test group. The sit-and-reach flexibility test results in the Table 4 and Figure 4 reveals that there were significant difference at 0.05 level (t= -6.54).

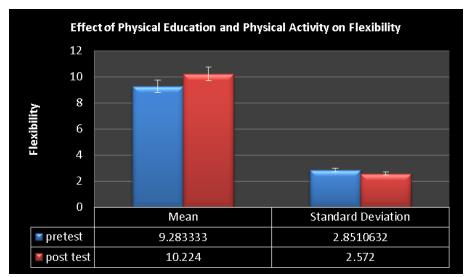


Figure 4: Effect of Physical Education and Physical Activity on Flexibility

4. Discussion

Research related to physical education and physical activity is more focused on school students and there has been little research on physical fitness in university students as subjects. In the recent decade, a decline in physical activity among college students has been observed (J. Am. Coll. Health. 2006, 2010, Sacheck J.M., 2010). Therefore, this research aimed to study the effect of Physical Education and Physical activity on anthropometric measurements and flexibility among college going students, especially girls.

The present study on ninety six undergraduate college going girls who were exposed to physical education and physical activity for three months revealed that there were significant difference in height between pre and post test group. The interpretation of this result states that physical activity and physical education may affect the height of college going girls. Human somatotypes may be treated as very

[&]quot;t"= t test

^{*=} Significant at 0.05 level

important health-related anthropometric indicators. (A.H. Almeida, S.A. Santos, P.J. Castro, J.A. Rizzo, G.R. Batista, 2013). The latest references support the view that favorable somatotypical characteristics lead to and metabolic efficiency in the selected exceptional biomechanical (R.L. Wilber, Y.P. Pitsiladis, 2012) Studies performed on swimmers, gymnasts, and support the correlation to height tennis players also (https://www.forbes.com/sites/quora/2016/11/03/is-it-possible-to-increase-your height /#48cb 32 b25139)

The study suggested that there was significant difference in weight between pre and post test group among college going girls. Weight management can be done by increasing daily physical activity without substantial caloric restriction thereby reducing obesity. Voluntary exercise is the most important discretionary component of total daily energy expenditure, it can affect energy balance. Therefore, Physical activity and exercise hold potential as part of the solution for the ongoing obesity epidemic. (https://www.sciencedirect.com/science/article/pii/S209525461 6300060)

The study showed the significant difference in Body mass Index between pre and post test group among college going girls. Several studies have investigated the combined association of physical activity and body mass index (BMI) with CVD risk in middle-aged adults, but the results are inconsistent. (Li T. Y., et al., 2006, Weinstein A.R., et al., 2008, Kenchaiah S., et. al., 2009, Dankel S.J., et. al., 2015, Hu G., et al., 2015, Carlsson A. C., et al., 2016). A study by Weinstein et al., Weinstein A. R., et al., 2008, which assessed the combined effect of physical activity and BMI on coronary heart disease in women, reported that the risk of coronary heart disease associated with increased BMI was considerably reduced by higher levels of physical activity. These results indicate that the risk of CVD associated with a high BMI might be partly negated by physical activity. Therefore, Physical activity and physical education should be promoted as a tool in reducing BMI and obesity epidemic. Previous studies regarding the association of BMI and physical activity are consistent with our findings. (Li T. Y., et al., 2006, Weinstein A. R., et al., 2008, Kenchaiah S., et al., 2009, Dankel S. J., et al., 2015, Hu G., et al., 2015, Carlsson A.C., et al., 2016). Our study emphasizes the importance of the beneficial effects of physical activity as part of our daily life, as supported by recent recommendations. (Haskell WL, et al., 2007)

The present findings in our study reveal the significant difference in flexibility between pre and post test group among college going girls. The results of this study confirm that regular physical activity and physical education has a significant effect on body flexibility in young women. Previous study by (Dar et al., 2015) shows that regular participation in a programme of physical education and conditioning of twelve weeks duration effectively improves flexibility of the trunk, shoulder and spine as measured by sit and reaches test standing, shoulder flexibility test and spine flexibility test, respectively which is consistent with our findings. However, further research is needed in order to delineate the effect of Physical exercises on the ROM of joints.

The findings from this study could be useful as a basis for developing college - based physical education and physical activity which is uniquely appropriate for meeting the physical needs, as well as the cognitive and social needs, of students in PE classes. The study also has some limitations. There has been no opportunity to gather longitudinal data as physical education classes are restricted to one semester of three months only. Future investigations are needed to extend the breadth of the study. All participants were females and so the data does not apply to males. These limitations point to avenues of future research that could be explored. To summarize, a comprehensive physical education supplemented by physical activity at the core, would make an important contribution to college going student's health and fitness.

5. Conclusion

Based on the major finding of the study, the following points are stated as conclusion.

- 1. Implementation of Physical education and physical activity has positive effect on improvement of height and flexibility of the college going girls.
- 2. Physical education and physical activity has significantly reduced the body mass index and body weight of the college going girls.
- 3. The findings of this study point to an alarming reality that there is a need to promote Physical education and Physical activity among college going students, especially females.

Acknowledgement

XXXXXXXXXXX

References

- 1. A.H. Almeida, S.A. Santos, P.J. Castro, J.A. Rizzo, G.R. Batista, 2013. Somatotype analysis of physically active individuals J Sports Med Phys 53(3):268-273
- 2. American College Health Association, authors. American College Health Association-National College Health Assessment (ACHA-NCHA) Spring 2006 Reference Group Data Report (Abridged) J. Am. Coll. Health. 55(5):16.
- 3. American College Health Association, authors. National College Health Assessment Reference Group Executive Summary Fall 2008. [accessed on 12 June 2010]. Available online: http://www.acha-ncha.org/docs/ACHA-NCHA Reference Group Executive Summary Fall2008.pdf.
- 4. American College Health Association, authors. National College Health Assessment Reference Group Executive Summary Fall 2008. [accessed on 12 June 2010]. Available online: http://www.acha-ncha.org/docs/ACHA-NCHA Reference Group Executive Summary Fall2008.pdf.

- 5. Berryman Reese N, Bandy WD, 2006. Joint Range Of Motion And Muscle Length Testing. Philadelphia, Pa: W.B. Saunders Company.
- 6. Carlsson A.C., Arnlov J., Sundstrom J., et al. Physical Activity, 2016 Obesity And Risk Of Cardiovascular Disease In Middle-Aged Men During A Median Of 30 Years Of Follow-Up. Eur J Prev Cardiol 23:359–365.
- 7. Centers for Disease Control and Prevention. 2013. Adolescent and School Health: Physical Activity Facts. Retrieved From http://www.Cdc.Gov/Healthy-Youth/PhysicalActivity/Facts.Htm
- 8. Cowen VS. <u>Functional Fitness Improvements After A Worksite-Based Yoga Initiative</u>. J Bodywmovther, 2010,14pp. 50-54.
- 9. Dankel S.J., Loenneke J.P., Loprinzi P.D. 2015 The Impact Of Overweight/Obesity Duration On The Association Between Physical Activity And Cardiovascular Disease Risk: An Application Of The "Fat But Fit" Paradigm. Int J Cardiol 201:88–89.
- 10. Dar, Hilal Ahmad, Singh, Hartej and Dar, Nadeem Ahmad. 2015 Effect of Participation in Physical Education and Conditioning Programme On Flexibility. Internat. J. Phy. Edu., 8 (1):65-66.
- 11. Haskell W.L., Lee I.M., Pate R.R., et al. 2007 Physical activity and public health: Updated recommendation for adults from the American College of Sports Medicine and the American Heart Association. Circulation 116: 1081–1093.
- 12. HHS (U.S. Department of Health and Human Services). Physical activity and health: A report of the Surgeon General. Atlanta, GA: HHS, CDC, National Center for Chronic Disease Prevention and Health Promotion; 1996.
- 13. HHS. Physical activity guidelines for Americans. Washington, DC: HHS; 2008.
- 14. Hu G., Tuomilehto J, Silventoinen K., et al. 2004 Joint Effects Of Physical Activity, Body Mass Index, Waist Circumference And Waist-To-Hip Ratio With The Risk Of Cardiovascular Disease Among Middle-Aged Finnish Men And Women. Eur Heart J, 25: 2212–2219.
- 15. IOM. Fitness Measures and Health Outcomes in Youth. Washington, DC: The National Academies Press; 2012b.
- 16. Kenchaiah S., Sesso H.D., Gaziano 2009 J.M. Body Mass Index and Vigorous Physical Activity And the Risk of Heart Failure among Men. Circulation119: 44–52.
- 17. Langford R., Bonell C.P., Jones H.E., Pouliou T., Murphy S.M., Waters E., Komro K.A., Gibbs L.F., Magnus D., Campbell R. 2014 The WHO Health Promoting School Framework For Improving The Health And Well-Being Of Students And Their Academic Achievement. Cochrane Database Syst Rev.: CD0089
- 18. Li T.Y., Rana J.S., Manson J.E., et al. 2006 Obesity As Compared With Physical Activity In Predicting Risk Of Coronary Heart Disease In Women. Circulation 2006, 113:499–506.
- 19. R.L. Wilber, Y.P. 2012 Pitsiladis Kenyan and Ethiopian Distance Runners: What Makes Them So Good? Int J Sports Physiol Perform, 7 (2): 92-102

- 20. Sacheck J.M., Kuder J.F., Economos C.D. 2010 Physical Fitness, Adiposity, And Metabolic Risk Factors In Young College Students. Med. Sci. Sports Exerc. 42:1039–1044.
- 21. Sacheck J.M., Kuder J.F., Economos C.D. 2010 Physical Fitness, Adiposity, And Metabolic Risk Factors In Young College Students. Med. Sci. Sports Exerc.42:1039–1044
- 22. Telles S., Dash M., Naveen K.V. <u>2015 Effect Of Yoga On Musculoskeletal</u> <u>Discomfort And Motor Functions In Professional Computer Users. Work, 33:297-306.</u>
- 23. Tran M.D., Holly R.G., Lashbrook J, Amsterdam EA, <u>2001 Effects of Hatha Yoga Practice on the Health-Related Aspects of Physical Fitness. PrevCardiol 4:165-170.</u>
- 24. Van Puymbroeck M., Payne L.L., Hsieh P.C., 2007 <u>A Phase I Feasibility Study Of Yoga On The Physical Health And Coping Of Informal Caregivers. Evid Based Complement Alternat Med 4:519-529.</u>
- 25. Weinstein A. R., Sesso H. D., Lee I. M., et al. 2008 The Joint Effects Of Physical Activity And Body Mass Index On Coronary Heart Disease Risk In Women. Arch Intern Med 168:884–890.
- 26. Petri Wiklund, The role of physical activity and exercise in obesity and weight management: Time for critical appraisal, Journal of Sport and Health Science Volume 5, Issue 2, June 2016, Pages 151-154
 https://www.sciencedirect.com/science/article/pii/S2095254616300060)

Creative Commons licensing terms

Authors will retain the copyright of their published articles agreeing that a Creative Commons Attribution 4.0 International License (CC BY 4.0) terms will be applied to their work. Under the terms of this license, no permission is required from the author(s) or publisher for members of the community to copy, distribute, transmit or adapt the article content, providing a proper, prominent and unambiguous attribution to the authors in a manner that makes clear that the materials are being reused under permission of a Creative Commons License. Views, opinions and conclusions expressed in this research article are views, opinions and conclusions of the author(s). Open Access Publishing Group and European Journal of Physical Education and Sport Science shall not be responsible or answerable for any loss, damage or liability caused in relation to/arising out of conflict of interests, copyright violations and inappropriate or inaccurate use of any kind content related or integrated on the research work. All the published works are meeting the Open Access Publishing requirements and can be freely accessed, shared, modified, distributed and used in educational, commercial and non-commercial purposes under a Creative Commons attribution 4.0 International License (CC BY 4.0).